TOSHIBA THYRISTOR SILICON PLANAR TYPE

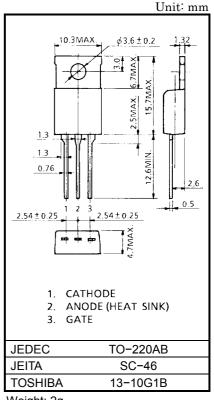
SF10G41A,SF10J41A

MEDIUM POWER CONTROL APPLICATIONS

 Repetitive Peak Off-State Voltage : VDRM = 400,600V Repetitive Peak Reverse Voltage : VRRM = 400,600V
 Average On-State Current : IT (AV) = 10A
 Gate Trigger Current : IGT = 15mA (Max.)

MAXIMUM RATINGS

CHARACTERISTIC		SYMBOL	RATING	UNIT	
Repetitive Peak Off-State Voltage and Repetitive Peak Reverse Voltage	SF10G41A	V_{DRM}	400	V	
	SF10J41A	V_{RRM}	600		
Non-Repetitive Peak Reverse Voltage (Non-Repetitive<5ms, T _j = 0~125°C)	SF10G41A	V_{RSM}	500	V	
	SF10J41A		720	V	
Average On-State Current (Half Sine Waveform Tc = 79°C)		I _{T (AV)}	10	Α	
R.M.S On-State Current		I _{T (RMS)}	16	Α	
Peak One Cycle Surge On-State Current (Non-Repetitive)		I _{TSM}	160 (50Hz)	А	
			176 (60Hz)		
I ² t Limit Value		ı²t	125	A ² s	
Critical Rate of Rise of On-State Curret		di / dt	100	A / μs	
Peak Gate Power Dissipation		P_{GM}	5	W	
Average Gate Power Dissipation		P _{G (AV)}	0.5	W	
Peak Forward Gate Voltage		V_{FGM}	10	V	
Peak Reverse Gate Voltage		V_{RGM}	-5	٧	
Peak Forward Gate Current		I _{GM}	2	Α	
Junction Temperature		Tj	-40~125	°C	
Storage Temperature Ra	ange	T _{stg}	-40~125	°C	




Weight: 2g



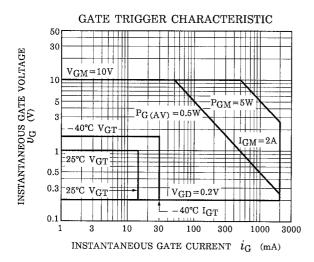
ELECTRICAL CHARACTERISTICS (Ta = 25°C)

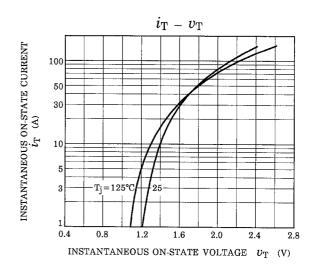
CHARACTERISTIC	SYMBOL	TEST CONDITION	MIN	MAX	UNIT
Repetitive Peak Off-State Current and Repetitive Peak Reverse Current	I _{DRM} I _{RRM}	V _{DRM} = V _{RRM} = Rated		10	μΑ
Peak On-State Voltage	V _{TM}	I _{TM} = 30A	_	1.6	V
Gate Trigger Voltage	V_{GT}	$V_D = 6V, R_L = 10\Omega$		1.0	V
Gate Trigger Current	I _{GT}			15	mA
Gate Non-Trigger Voltage	V_{GD}	V _D = Rated × 2 / 3, Tc = 125°C	0.2	_	V
Critical Rate of Rise of Off-State Voltage	dv / dt	V _{DRM} = Rated × 2 / 3, Tc = 125°C Exponential Rise		_	V / µs
Holding Current	lΗ	V _D = 6V, I _{TM} = 1A	_	40	mA
Latching Current	ΙL	$V_D = 6V, f = 50Hz, t_{gw} = 50\mu S, i_G = 30mA$	_	60	mA
Thermal Resistance	R _{th (j-c)}	Junction to Case	_	2.0	°C/W

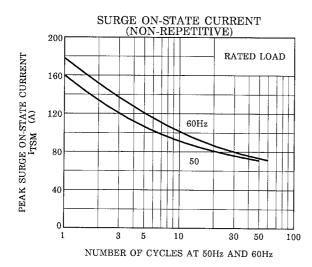
MARKING

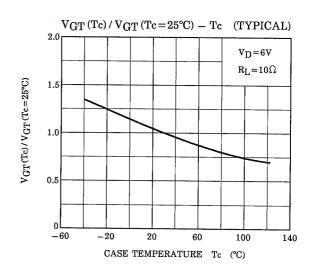


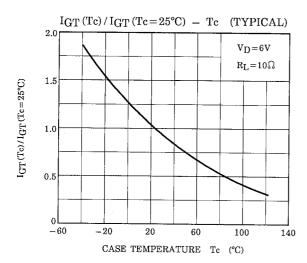
NUMBER	SYMBOL		MARK
*1		SF10G41A	SF10G41
	TYPE	SF10J41A	SF10J41
*2		SF10G41A, SF10J41A	A
*3		h (Starting from Alphabet A) (Last Decimal Digit of the Current Year)	Example 8A : January 1998 8B : February 1998 8L : December 1998

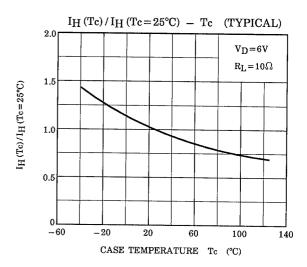


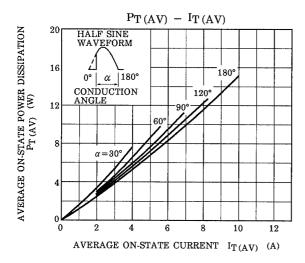


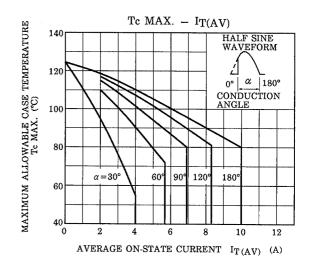


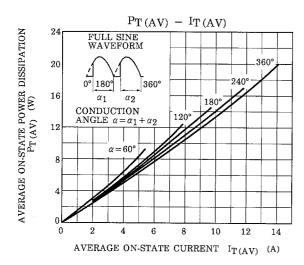


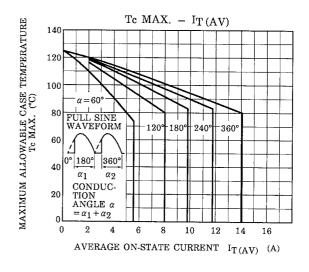


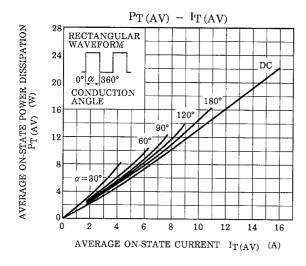


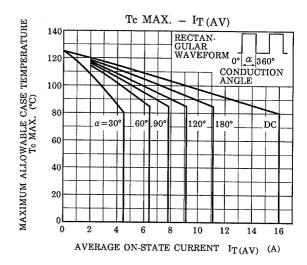


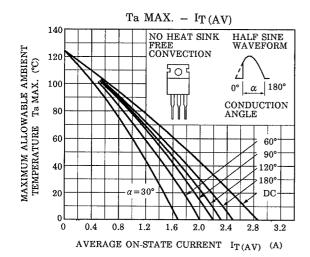


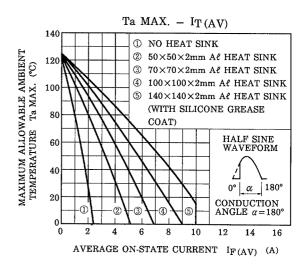


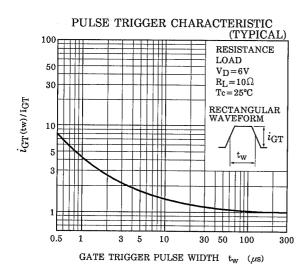


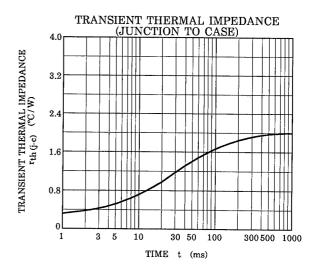












RESTRICTIONS ON PRODUCT USE

000707EAA

- TOSHIBA is continually working to improve the quality and reliability of its products. Nevertheless, semiconductor devices in general can malfunction or fail due to their inherent electrical sensitivity and vulnerability to physical stress. It is the responsibility of the buyer, when utilizing TOSHIBA products, to comply with the standards of safety in making a safe design for the entire system, and to avoid situations in which a malfunction or failure of such TOSHIBA products could cause loss of human life, bodily injury or damage to property. In developing your designs, please ensure that TOSHIBA products are used within specified operating ranges as set forth in the most recent TOSHIBA products specifications. Also, please keep in mind the precautions and conditions set forth in the "Handling Guide for Semiconductor Devices," or "TOSHIBA Semiconductor Reliability Handbook" etc..
- The TOSHIBA products listed in this document are intended for usage in general electronics applications (computer, personal equipment, office equipment, measuring equipment, industrial robotics, domestic appliances, etc.). These TOSHIBA products are neither intended nor warranted for usage in equipment that requires extraordinarily high quality and/or reliability or a malfunction or failure of which may cause loss of human life or bodily injury ("Unintended Usage"). Unintended Usage include atomic energy control instruments, airplane or spaceship instruments, transportation instruments, traffic signal instruments, combustion control instruments, medical instruments, all types of safety devices, etc.. Unintended Usage of TOSHIBA products listed in this document shall be made at the customer's own risk.
- The information contained herein is presented only as a guide for the applications of our products. No
 responsibility is assumed by TOSHIBA CORPORATION for any infringements of intellectual property or other
 rights of the third parties which may result from its use. No license is granted by implication or otherwise under
 any intellectual property or other rights of TOSHIBA CORPORATION or others.
- The information contained herein is subject to change without notice.